

Mayacamas Charter Middle School Comprehensive School Safety Plan

2023-2024

Napa Campus (Grades 6-8):

983 Napa Street Napa, CA 94559

(707) 804-8113

Mayacamas Charter Middle School Comprehensive School Safety Plan Table of Contents

I. The Comprehensive School Safety Plan Overview	2
II. General School Information	3
III. Emergency Response Plan	4
Safety Response Team	15
Emergency Drill Schedule	15
Training	15
Emergency Contact Datasheet	16
School Maps	17
IV. SEMS (Standardized Emergency Management System Plan)	18
Roles and Responsibilities	18
Providing Shelter During An Emergency	24
V. School Safety Practices, Policies and Procedures	25
Child Abuse and Neglect Reporting	25
Suspension and Expulsion Policy and Procedures	27
Notification of Dangerous Pupils	32
Anti-Discrimination/Anti-Harassment Policy and Hate Crime Reporting	33
School Dress Code	34
Safe Ingress/Egress Procedures	34
Campus Security	39

I. The Comprehensive School Safety Plan Overview

The Comprehensive School Safety Plan (CSSP) is prepared to support the requirement of Education Code section 47605.6(b)(5)(G). It will be reviewed and updated by March 1 annually by a School Site Council or School Safety Planning Committee. This CSSP includes the safety topics listed in subparagraphs (A) to (J), inclusive, of paragraph (2) of subdivision (a) of Education Code section 32282.

- Development of the 2023-24 School Safety Plan took place in August 2023
- A hearing was held on the School Safety Plan on August 17 at 983 Napa Street, Napa CA.
- The most current copy of the plan will be available in the school office for public review.

For additional information on school safety programs, policies, or procedures and how you may become involved locally, please contact:

Cathy Adams, Head of School (707) 804-8113 cathy.adams@mayacamas.school 983 Napa Street Napa, CA 94559

Reviewed and approved by the undersigned members of The Napa Foundation for Options in Education, serving as the initial Mayacamas Charter Middle School Safety Committee:

Authorized Representative Signature	Date
Jolene Yee, Co-President	
Lauren Daley, Co-President	
Claire Silver, Secretary	
Richard Lang, Treasurer	
Claudia Solorio, Board Member	
Deirdre C. Wheeler, Board Member	

II. General School Information

School Profile

Mayacamas Charter Middle School is a diverse-by-design school that serves students in 6th through 8th grade in a small school environment. The school is steeped in a culture of social emotional learning and uses a project-based learning approach coupled with an innovative highly-individualized learning model.

2023-24 enrollment: 70

Grades: 6-8

Certificated teachers (Admin included): 5

Classified staff number: 3

Safe School Mission

Students and staff will have a safe and secure campus where they are free from physical and psychological harm. The Head of School and staff are committed to maximizing school safety and to creating a positive learning environment that teaches strategies for violence prevention and emphasizes high expectations for student conduct, responsible behavior, and respect for others.

School Site Council:

The Initial School Site Council is the Board of Napa Foundation for Options in Education until such time during the first year of operation that the Board and Head of School appoint the School Site Council.

School Crime Status:

To ensure an accurate and up-to-date picture of campus safety, Mayacamas Charter Middle School shall annually review disciplinary and crime-related data and adapt as necessary to changing trends. There is currently no data to review for the present school year, but in subsequent years the following types of data shall be reviewed:

Office Referral

MCMS is a new charter school, so there have been no previous office referrals. In future years, the following table will be used.

Fighting or aggression	N/A
Theft	N/A
Cheating/Academic Integrity	N/A
Disruption or defiance	N/A
Others	N/A

Attendance rates/SARB data

School Year	Attendance Rate
2023-2024	N/A

Suspension/Expulsion data

School Year	Suspension rate	Expulsion rate
2023-2024	N/A	N/A

III. Emergency Response Plan

Emergency Situation Parent Communication

In an emergency situation, the Head of School or Director of Operations will gather immediately to draft a plan to communicate with families. When deemed necessary, the Safety Response Team will send out an urgent alert text message and phone call to every parent registered on the platform.

Emergency Supplies

Emergency Backpack Location

- Each classroom (including music room, art room, intervention room, wellness room, etc.)
- Gym/Hall
- Each office area
- Front office

Emergency Backpack Supplies

Item	Recommended Quantity
Backpack	1
Flashlight	1
Batteries	2
Pair of scissors	1
First Aid instruction summary sheet	1
Pad of paper (for name tags, etc.)	1
Pen	1

Pencil	1
Light stick	1
Whistle	1
Sewing kit	1
Package of safety pins	1 package
Package of plastic trash bags	6 packages
Package of small paper bags	2 packages
Package of paper cups	2 packages
Package of pre-moistened towelettes	1 package
Bottle of hydrogen peroxide	1
Ammonia inhalants	4
Ziploc sandwich bags 2	
Box of Telfa pads	1
Box of Band-Aids 1	
Cold packs	2
Roll of adhesive tape	1
Pair of disposable gloves 10	
Pack of toilet tissue	1

Emergency Response Plans

Each school site's safety coordinator (Director of Operations) is responsible for assigning staff to the safety response team, and for ensuring that the list is updated regularly. It is required by fire codes to exhibit an evacuation map specific to the school site in each and every classroom and office room by the door, as well as by each fire extinguisher and fire exits.

Please note: make sure to share the procedures with them and collect contact information for any after school staff. Please instruct any night custodial staff to assist after school staff with emergency supplies as needed.

Fire Emergency


Fire Em	nergency Response - Staff Members and Safety Response Team Combined
Step 1 Fire Alarm	• If there is a fire and the alarm has not been set off, any member witnessing the fire may initiate the fire alarm.
Step 2 Announcement	 Safety Response Team Member will announce via walkie talkie and text group chat "Attention please, leave the building. Evacuate the building. Leave the building. Evacuate the building and listen for further instructions."
Step 3 Walkie Talkie and backpacks	 If walkie talkies are not already on, turn on walkie talkies to Channel 1. Classroom teachers to take Emergency Backpack and Emergency Contact Roster
Step 4 Evacuate	 Staff and students will evacuate the building in a quiet and orderly fashion using emergency exit routes. We will meet at the Emergency Meeting Area: Fenced-in Hall parking lot across Napa Street from the school Safety Response Team will ensure all classrooms, hallways, cafeteria, kitchen, restrooms and offices are empty. Safety Response Team will search for any missing students and staff.
Step 5 Take roll	 Once you arrive at the Emergency Meeting Area, take roll, and notify the Safety Response Team of any missing students. Stay in meeting area for further instruction.
Step 6 Further instructions & Return	Await further instructions from the Fire Department

Earthquake Emergency


Earthquak	e Emergency Response - Staff Members and Safety Response Team Combined
Step 1 Announcement	 At the onset of an earthquake, Safety Response Team Member will announce via walkie talkie: "Earthquake. Duck and cover. Earthquake. Duck and cover. Earthquake. Duck and cover."
Step 2 Immediate response	 If indoors Turn away from windows, suspended objects or outside walls Drop to the floor, take cover under a desk, table or against an interior wall. Make your body as small as possible; cover head and neck while protecting chest. Hold position until the ground stops shaking or the Safety Response Team has announced over radios to begin Evacuation. If an aftershock occurs while you are exiting the building, "Drop, Cover and Hold On" until the shaking stops. If outdoors Teachers get to a clear space (away from buildings, poles, overhead wires and other tall objects) call out to student, "Duck and cover" Students drop to the ground and cover their head and neck with arms. Watch for dangers that may demand movement.
	 Be prepared to duck and cover again due to aftershocks. Hold position until the ground stops shaking or the Safety Response Team has announced over radios to begin Evacuation.
Step 3 Walkie Talkie and	If walkie talkies are not already on, turn on walkie talkies to Channel 1. Classroom teachers to take Emergency Backpack and Emergency Contact

backpacks	Roster
Step 4 Evacuate	 Staff and students will evacuate the building in a quiet and orderly fashion using emergency exit routes. We will meet at the Emergency Meeting Area: Fenced-in Hall parking lot across Napa Street from the school Safety Response Team will ensure all classrooms, hallways, cafeteria, kitchen, restrooms and offices are empty. Safety Response Team will search for any missing students and staff.
Step 5 Take roll	 Once you arrive at the Emergency Meeting Area, take roll, and notify the Safety Response Team of any missing students. Stay in the meeting area for further instruction.
Step 6 Further instructions	 If there is minimal damage: Safety Response Team will announce "All Clear. All Clear. Please return to your normal activity." Staff and students will return to classrooms in a quiet and orderly fashion. If there is damage to the campus: Safety Response Team will enact the Reunification Plan at the site of evacuation, or where a Law Enforcement Agency indicates.

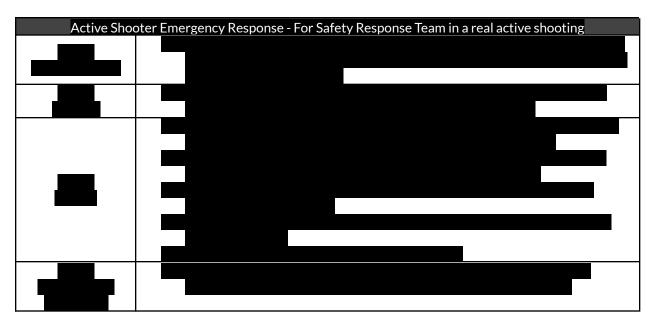
Active Shooter or Intruder Emergency














Bomb Emergency









Other Emergency Situations

Flood/Severe Weather

Warnings of severe weather are usually received via public radio or the State Warning Center. If time and conditions permit, students may be sent home. However, if the weather conditions develop during school hours, without sufficient warning, students should be held at school.

- 1. The Head of School will assess the situation
- 2. Safety Response Team will make an announcement over the walkie talkie to evacuate, stand by, stay indoors or may release students to go home.
- 3. Safety Response Team will listen to the battery or crank-operated radio for further emergency information.

Electrical/Gas/Water Failure

- Director of Operations will notify the electrical company (PG&E) at 800-743-5000, Napa Water Utility at (707) 257-9521 and/or the Fire Department at (707) 257-9593.
- 2. Safety Response Team will make an announcement via walkie talkie and text group chat to evacuate or stand by.
- 3. Office staff and classroom teachers turn off computers and other equipment that might be damaged by a power surge when the service is restored.

Chemical Spill/Biological Threat

If substance released indoors:

- 1. Safety Response Team will make an announcement over the walkie talkie and group text chat to evacuate the building.
- 2. Safety Response Team will **call 911** and the **Office of Environmental Health Hazard Assessment (OEHHA) at 916-323-2514** to check chemical safety data.
- 3. Safety Response Team locks or ropes off area DO NOT TOUCH ANYTHING.
- 4. Evacuate room and TURN OFF air conditioning system.
- 5. If N95 masks are accessible, all staff and students should place them over their noses and mouths.
- 6. Any persons who contacted the substance should wash with soap and water in the bathroom. Contaminated clothing should be immediately removed. Contaminated persons should remain in the bathroom separate from the general school population. A list of contaminated persons should be provided to the Principal.
- 7. Safety Response Team should check for chemical safety data to determine clean-up procedure with custodians.

If substance released outdoors:

- 1. Upon hearing of a chemical leak (usually from the fire department or other city office) the Head of School and Director of Operations will determine if students should be evacuated.
- 2. Safety Response Team will make an announcement over walkie talkie and group text chat to evacuate the building or stay indoors.
- 3. Close doors and windows and TURN OFF air conditioning / HVAC system.
- 4. If N95 masks are accessible, all staff and students should place them over their nose and mouth.
- 5. If it is necessary to leave the site, move crosswind, never more directly with or against the wind which may carry fumes.
- 6. Any persons who contacted the substance should wash with soap and water in the bathroom. Contaminated clothing should be immediately removed. Contaminated persons should remain in the bathroom separate from the general school population. A list of the contaminated people should be provided to the Principal.
- 7. Give first aid.
- 8. Do not reopen the school campus until ALL CLEAR response is activated by the Safety Response Team.

Explosion

If explosion is indoors on school campus:

- 1. All drop down to the floor and DROP AND COVER.
- 2. Turn away from the windows.
- 3. Take cover under a desk or table or against an interior wall.
- 4. Cover head with arms of hold to the cover.

- 5. After the initial blast, the Safety Response Team will consider the possibility of another imminent explosion, **call 911** and elect the appropriate response which may include staying indoors or evacuating the building.
- 6. Once safely assembled in the Emergency Meeting Area, Teachers will take roll and report missing persons to the Safety Response Team.

If explosion is outdoors in surrounding areas:

- 1. Safety Response Team will activate STAY INDOORS.
- 2. Safety Response Team will call 911.
- 3. All remain indoors until the ALL CLEAR signal is given by the Safety Response Team.

Death/Suicide

- 1. The Head of School will be notified in the event of a death or suicide on campus.
- 2. Safety Response Team will call 911 and the Napa County Office of Education.
- 3. Safety Response Team will activate STAY INDOORS.
- 4. The Director of Operations will control and organize media.
- 5. Safety Response Team or Head of School will notify relatives where the victim(s) have been taken and not divulge unnecessary details.
- 6. The Head of School will ensure that counseling services are available as soon as possible.

Adaptation for Students with Disabilities

In the event of an emergency, students with disabilities will have an additional staff person assigned to their classroom. The additional staff person will assist the student and teacher during the emergency response.

Students with disabilities will also have a pre-designated location in their classrooms that are reserved for them during lockdown, shelter in place and earthquakes.

Reunification Plan

After an emergency situation is resolved, if deemed necessary, we will initiate the reunification process where all students must be picked up by a parent, guardian, or authorized caregiver.

Reunification from Classrooms

Step 1 Return	Teachers will lead their students to return to Advisory classrooms quietly.
	Safety Response Team will assign members to the following roles: • (1) Identifier: to located at Point of Entry, equipped with a list of students and their parents • (2) Runners: to retrieve students from classrooms • (1) Guard at Point of Exit: to prevent unauthorized entrance
Step 3	The Safety Response Team will designate the following areas and mark with signage

Area Designation	 Napa Campus Point of Entry - Entry Door from Parking Lot Reunification Point - Classrooms Point of Exit - Front Door onto Napa Street First Aid Station - Office
Step 4 Student Release Procedure	 Parents will come to the Point of Entry and fill out a Student Release Form with the student name, grade and class and provide proof of identity. The Identifier on the Safety Response Team will be at the Point of Entry with a list of students and their parents, and will verify all information. Once identity is verified, a Runner will collect the Student Release Form and retrieve the student from their classroom and bring them to the Reunification Point. The parent will be directed to the Reunification Point as well. Support Services will be available at the Reunification Point Once the parent and the student are ready to leave, they will be escorted through the Point of Exit.

Reunification from Evacuation Point

Step 1	Students will line up with their Advisory teacher and sit quietly. Classes will		
Line-up	be lined up according to grade.		
Step 2 Role Assignment	 Safety Response Team will assign members to the following roles: (1) Identifier: to located at Point of Entry, equipped with a list of students and their parents (2) Runners: to retrieve students from classrooms (1) Guard at Point of Exit: to prevent unauthorized entrance 		
Step 3 Area Designation	The Safety Response Team will designate the following areas and mark with signage Napa Campus Point of Entry - Entrance to Hall Parking Lot Reunification Point - Hall or Hall Parking Lot Point of Exit - Exit of Hall Parking Lot First Aid Station - Hall or Hall Side Door Entrance Platform		
Step 4 Student Release Procedure	 Parents will come to the Point of Entry and fill out a Student Release Form with the student name, grade and class and provide proof of identity. The Identifier on the Safety Response Team will be at the Point of Entry with a list of students and their parents, and will verify all information. Once identity is verified, a Runner will collect the Student Release Form and retrieve the student from their classroom and bring them to the Reunification Point. The parent will be directed to the Reunification Point as well. Support Services will be available at the Reunification Point Once the parent and the student are ready to leave, they will be escorted through the Point of Exit. 		

Safety Response Team

Name	Role
Napa Campus	
Cathy Adams	Head of School
Laura Cendejas	Director of Operations
Alec Clark	Teacher

Emergency Drill Schedule

It is the Operations Team's responsibility to schedule emergency drills throughout the year and record the date and time of each drill. The following drills are required:

- **Fire Drill:** At least once per quarter, a fire drill should be conducted in which all pupils, teachers, and other employees are required to vacate the building.
- Earthquake Drop & Cover Drill: This drill should be performed twice per school year.
- Major Disaster Drill: This drill should be performed twice per school year so personnel are oriented to the School's Major Disaster Plan.
- Lock Down Drill: This drill should be performed twice per school year.

Below is the drill schedule for our 2023-24 school year:

Drill	Date	Day	Time
Fire 1	8/31/23	TH	9:15am
Lock Down 1	9/12/23	TU	1:20pm
Fire 2	9/29/23	FR	12:50pm
Earthquake 1	10/18/23	WE	10:30am
Major Disaster	11/2/23	TH	11:10am
Earthquake 2	1/17/23	TU	2:05pm
Fire 3	2/15/23	WE	1:10pm
Lockdown 2	3/23/23	TH	9:30am
Fire 4	4/24/23	МО	10:00am

^{*}Dates and times are subject to change.

Training

We will provide training on emergency drills to teachers and staff during our beginning of the year professional learning days as well as on the professional learning day on each Wednesday before the drill. We also send out email reminders on the drill procedures one day before the drill to remind the teachers.

Teachers conduct training for students according to their own schedule.

Safety Response Team will develop checklists for every type of drill. We consolidate feedback for improvement after each drill, update our drill procedures as needed, and re-train the teachers and students accordingly.

Emergency Contact Datasheet

Emergency Phone Numbers

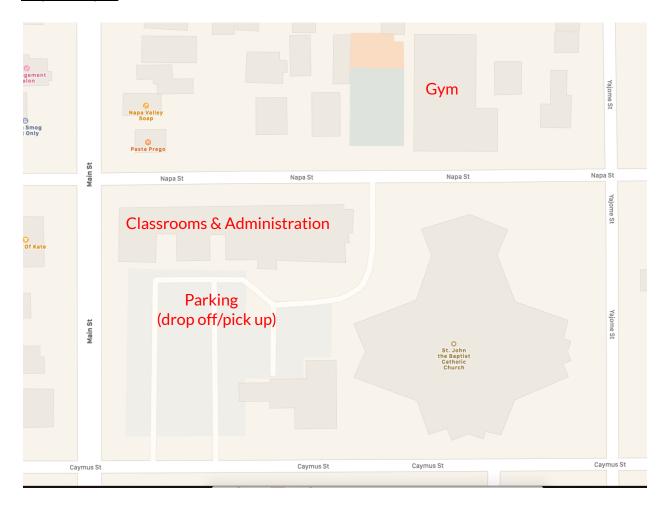
Entity	Number
Emergency	911
Napa City Police Department	707-257-9223
Napa City Fire Department	707-257-9593
American Red Cross	707-257-2900
Napa County Office of Emergency Services	707-299-1892
Queen of the Valley Hospital	707-252-4411
Pacific Gas And Electric	800-743-5000
Napa Water Utility	707-257-9521
Poison Control Center	800-222-1222
Office of Environmental Health Hazard Assessment	916-323-2514
Napa County Office of Education	707-253-6810

Emergency Broadcast Stations

- FM 99.3
- AM 1440

School Maps

Napa Campus



IV. SEMS (Standardized Emergency Management System Plan)

Roles and Responsibilities

Incident Commander

Napa Campus: Cathy Adams, Head of School

The Incident Commander is the decision maker for the impacted school who is responsible for emergency operations to ensure safety of students, staff and others who are on campus. The Incident Commander (IC) shall remain at the Command Center to observe and direct all operations. Below is a checklist of responsibilities (can be delegated).

- 1. Assume command
- 2. Communicate a "signal" to the students and staff identifying the type of emergency
- 3. Call 911
- 4. Notify Director of Operations, Teachers and other Staff of the emergency
- 5. Activate the Emergency Plan components as needed (Command Staff, Plans, Operations, Logistics, and/or Finance) and establish a Command Center
- 6. Conduct initial briefing with the Command Staff
- 7. Monitor local emergency radio stations for local news
- 8. Utilize your Deputy Incident Commander to cover the Command Center, take regular breaks (5 minutes each hour, away from the Command Center)
- 9. Create an action plan with specific objectives including strategies to review and evaluate
- 10. Make provisions for language translators
- 11. Release teachers, as appropriate
- 12. Review all incident information before release to the news media, parents or general public
- 13. Signal all-clear (Police Only will signal; if present)
- 14. Begin "Student Release Procedures" when appropriate.
- 15. Create an action plan with specific objectives for returning to normal operations
- 16. Debrief staff, parents/community, and students

Deputy Incident Commander

• Napa Campus: Laura Cendejas

The Deputy Incident Commander assists the IC and takes over the duties of the IC if the IC is absent, has to leave or is unable to do his/her job. Below is a checklist of responsibilities.

- 1. Report to, attend briefings from, and assist the IC
- 2. Keep unauthorized people away from the IC
- 3. Responsible for Emergency Plans

Command Staff - Emergency Operations Coordinator

Napa Campus: Alec Clark

The Emergency Operations Coordinator facilitates the overall functioning of the Command Staff. Below is a checklist of responsibilities.

- 1. Coordinate outside agencies and define roles/responsibilities
- 2. Report to IC and attend briefings
- 3. Assist unit coordinators (Plans, Operations, Logistics and Finance), as needed
- 4. Indicate the process for emergency declarations
- 5. Develop status boards
- 6. Maintain a "position" log of staff
- 7. Monitor Command Staff for signs of stress or under-performance
- 8. Fill any unstaffed positions

Command Staff - Safety Officer

• Napa Campus: Laura Cendejas

The Safety Officer ensures that all activities are conducted in as safe a manner as possible under the circumstances. The Safety Officer is the only person other than the IC who has the authority to stop an authorized plan from being put into action. Below is a checklist of responsibilities.

- 1. Attend briefings with IC
- 2. Monitor, assess, and correct operational activities for dangerous and unsafe conditions
- 3. Monitor stress levels of personnel involved in the response
- 4. If directed by IC, turn off gas supply, water supply and/or electricity
- 5. Oversee "Logistics" for equipment and supplies

<u>Command Staff - Training Coordinator - Principal/Student Support Services</u>

• Napa Campus: Laura Cendejas

The Training Coordinator is responsible for all training prior to the incident. Below is a checklist of responsibilities.

- 1. Attend briefings with IC
- 2. Train staff prior to an emergency

Command Staff - Public Information Officer

Napa Campus: Cathy Adams

The Public Information Officer acts as the official spokesperson for the school site in an emergency situation. A school site-based PIO should only be used if the media is on campus and the school PIO is not available or forthcoming. Below is a checklist of responsibilities.

- 1. Contact the School Board, Principals, and families as appropriate.
- 2. Contact contracted non-public agency to assign psychologists and counselors to the site.
- 3. Identify yourself as the "PIO" with a vest, visor, or sign.
- 4. Establish a media information center away from the command post and students. Advise arriving media that the site is preparing a press release and approximate time of its issue.
- 5. Statements to media should include the following: cause, time, event, current situation, care being given, injuries, evacuation plans, student release location, resources in use, best routes to school, and any other information school wishes to be released to the public.
- 6. Convey that everything is going to be okay. Answer questions completely and truthfully. Avoid speculation, bluffing, inaccuracies, talking off the record, arguing and using the phrase "no comment." Repeat what you want the press to hear.
- 7. Ensure announcements and other information are translated into other languages as needed.
- 8. Assist with rumor control.
- 9. Keep all documentation to support the history of the event.
- 10. Remind staff and volunteers to refer all questions from media or waiting parents to the PIO.
- 11. Monitor new broadcasts about the incident; correct any misinformation heard.

Plans Chief

Napa Campus: Cathy Adams

The Plans Chief oversees the function of the action plan by documenting, disseminating information, assessing the seriousness of the incident, demobilization, etc. Staff is assigned to assist with these jobs. Below is a checklist of responsibilities.

- 1. Attend briefings with team
- 2. Documentation Team
 - a. Develop, distribute, and document all actions and site maps
 - b. Receive and record student/staff attendance rosters
 - c. Collect completed student release forms from the Parent Emergency pick-up location
 - d. Complete a list of students/staff missing, absent, and medical for Emergency pick-up location
- 3. Message Team

- a. Maintain a message board
- 4. Communication Team
 - a. Record, collect, and evaluate information (keep all original notes they are legal documents)
 - b. Monitor radio for local news
 - c. Maintain display boards for shelter status, transportation status, telephone numbers, school status, etc.
- 5. Damage Assessment Team
 - a. Report damage to Plans Chief who will report to IC
 - b. Use site and area maps to record site and surrounding area damages (i.e. road closures, utility outages, etc.)
- 6. Demobilization Team
 - a. Deploy and supervise personnel as needed to gather and assess intelligence information
- 7. Disaster Plan Update Team
 - a. Provide ongoing analysis of situation to Plans Chief who will report it to IC
 - b. Report status of resources
 - c. Prepare estimates of incident escalation or de-escalation
 - d. Report missing, absent, and medical students/staff to IC
- 8. Web Page Update Team
 - a. Using the school's or district's web page, communicate disaster updates to the community

Operations Chief

Napa Campus: Alec Clark

The Operations Chief exercises the functions of the operation by carrying out the plan, developing tactical objectives and directing all resources. Staff is assigned to assist with the jobs. Below is a checklist of responsibilities

- 1. Attend briefings with IC
- Search and Rescue Team
 - a. Remain in contact with Operations Chief by radio
 - b. Search rooms both visually and vocally. Use chalk, grease pencil, etc. to mark slash (/) on door when entering room, and when leaving room complete search by closing slash in (X) on door.
 - c. As rooms are reported clear, radio to Operations Chief to mark "C" on site map
 - d. Utilize other teams as needed (Patient Transport, Morgue and First Aid). Do not use names of students/staff on radio/map
 - e. Record Triage on site map (I Immediate; D Delay; and DEAD Dead)
- 3. Facilities/Hazardous Materials Team

- a. Report gas/water leaks, fires or structural damage, to Operations Chief (gas, water and electricity shut-off needs approval of IC. Use yellow caution tape where necessary
- b. Record assessment of facilities and hazardous materials on site map
- c. Photograph damage if possible before repair

4. Security Team

- a. Lock gates and secure major external doors
- b. Verify that campus is locked down to Operations Chief, who will report it to IC
- c. Report non-staff and non-students to Operations Chief, who will report it to IC
- d. Route all parents to "Parent Pick-up Area"
- 5. Patient Transport and Morgue Team
 - a. Transport patients to First Aid; do not transport to morgue unless directed by Operations Chief
 - b. Mark DEAD on tag listing date/time found, exact location found, name of DEAD, person who identified, and name of person filling out tag; attach one tag to DEAD and one tag to plastic bag if body is in bag

6. Medical-First Aid Team

- a. Keep accurate records
- b. Report deaths immediately to Operations Chief who will report it immediately to IC
- c. Establish what I-Immediate and D-Delayed treatments will be
- d. Consult with Wing Leaders regarding health care, medications, and meals for students and staff with known medical conditions (asthma, diabetes, etc.)
- e. Establish scope of disaster with Operations Chief and determine probability of outside emergency medical support and transport needs. Emergency card must accompany student removed from campus to receive advanced medical treatment
- 7. Parent Pick-up Team (in reunification process)
 - a. Designate "Request Area/Gate" and "Release Area/Gate" for parents to pick-up; mark with signs
 - b. Verify that adult completing student release form is on student's emergency card; retain form for record
 - c. If student is in class, have runner go to class and bring student to pick-up area
 - d. Release younger students first
 - e. Escort parent to Safety Response Team if student is missing or with Search and Rescue Team
 - f. Escort parent to medical area if student is receiving treatment
 - g. Teachers/Staff Wing Leaders

- h. Liaison between teams and students/staff for communication, assistance, etc.
- i. Assist teachers with attendance; buddy system and supervisor, if needed
- 8. Shelter Set-up Team
 - a. Sleeping/living areas should be 40 square feet per person and good ventilation
 - b. Designate storage area for food and supplies that can be accessed by truck
 - c. Improvise toilets, if necessary using 5 gallon buckets/trash cans and trash liners
 - d. Keep medication locked up, if possible

Logistics Chief

• Napa Campus: Alec Clark

The Logistics Chief is responsible for providing facilities, personnel, services and resources to meet the needs of the incident. Below is a checklist of responsibilities.

- 1. Attend briefings with IC
 - a. Supply Teams (Command, Search and Rescue, Medical, Student/Staff, Transport, Morgue, and Builders/Sanitation)
 - b. Maintain a visible chart of resources
 - c. Determine water supply needs (1/2 gallon/day/person and 5 gallons/day for other uses)
 - d. Determine food supply needs (2500 calories/day/person/; approximately 3 ½ pounds unprepared food)
 - e. Obtain supplies other than food and water
 - f. Provide ability to transport staff/students if necessary throughout the city (i.e. medical, etc.)
- 2. Builders/Sanitation Team
 - a. Set up food preparation facilities, command post shelter area, parent pick-up area, supply check-out area, medical area, assembly area, morgue, etc.
 - b. Obtain sanitary supplies (1 toilet/40 persons; 6 toilets/200 persons; 14 toilets/500 persons)
 - c. Maintain computer support

Finance Chief

Napa Campus: Cathy Adams

The Finance Chief is responsible for monitoring costs related to incident, procurements, claims and community helpers. Below is a checklist of responsibilities.

1. Attend briefings with team

- 2. Claims/Procurements/Community Helpers Team
 - a. Track financial records, staff hours, purchasing, etc.
 - b. Complete state and federal claim forms for IC
 - c. Make prior agreements with close stores (i.e. Safeway, etc.) for supplies
 - d. Make prior arrangements with community helpers (i.e. retired doctors, etc.)
 - e. Do a cost analysis of incident/disaster

Providing Shelter During An Emergency

Mayacamas Charter Middle School will provide its facility as an Emergency shelter for its staff and students and families during an emergency. It will consult with the Red Cross as to whether its campus is sufficient to be used as an Emergency Community Shelter.

V. School Safety Practices, Policies and Procedures

Child Abuse and Neglect Reporting

California Penal Code section 11166 requires any child care custodian who has knowledge of, or observes, a child in his or her professional capacity or within the scope of his or her employment whom he or she knows or reasonably suspects has been the victim of child abuse to report the known or suspected instance of child abuse to a child protective agency immediately, or as soon as practically possible, by telephone and to prepare and send a written report thereof within thirty-six (36) hours of receiving the information concerning the incident.

Mayacamas Charter Middle School will provide annual training on the mandated reporting requirements, using the online training module provided by the State Department of Social Services, to employees who are mandated reporters. Mandated reporter training will also be provided to employees hired during the course of the school year. This training will include information that failure to report an incident of known or reasonably suspected child abuse or neglect, as required by Penal Code section 11166, is a misdemeanor punishable by up to six (6) months confinement in a county jail, or by a fine of one-thousand dollars (\$1,000), or by both that imprisonment and fine.

All employees required to receive mandated reporter training must provide proof of completing the training within the first six (6) weeks of each school year or within the first six (6) weeks of that employee's employment.

By acknowledging receipt of this Handbook, employees acknowledge they are child care custodians and are certifying that they have knowledge of California Penal Code section 11166 and will comply with its provisions.

Bullying

All students have a right to a safe and healthy school environment. Our community has an obligation to promote mutual respect, tolerance, and acceptance. Mayacamas Charter Middle School will not tolerate behavior that infringes on the safety of any student. A student shall not intimidate, harass, or bully another student through words or actions.

Bullying is unwanted, aggressive behavior among school aged children that involves a real or perceived power imbalance. The behavior is repeated, or has the potential to be repeated, over time. In order to be considered bullying, the behavior must be aggressive and include:

• An Imbalance of Power: Kids who bully use their power—such as physical strength, access to embarrassing information, or popularity—to control or harm others.

- Power imbalances can change over time and in different situations, even if they involve the same people.
- Repetition: Bullying behaviors happen more than once or have the potential to happen more than once. Bullying includes actions such as making threats, spreading rumors, attacking someone physically or verbally, and excluding someone from a group on purpose.

Types of Bullying:

- Verbal bullying is saying or writing mean things. Verbal bullying includes:
 - Teasing
 - Name-calling
 - Inappropriate sexual comments
 - Taunting
 - Threatening to cause harm
- Social bullying, sometimes referred to as relational bullying, involves hurting someone's reputation or relationships. Social bullying includes:
 - Leaving someone out on purpose
 - Telling other children not to be friends with someone
 - Spreading rumors about someone
 - Embarrassing someone in public
 - Cyberbullying
- Physical bullying involves hurting a person's body or possessions. Physical bullying includes:
 - Hitting/kicking/pinching
 - Spitting
 - Tripping/pushing
 - Taking or breaking someone's things
 - Making mean or rude hand gestures
- Sexual Harassment, can include relational and physical bullying, involves hurting someone's reputation or physical violation. Sexual harassment includes:
 - Derogatory comments
 - Name calling
 - Talking about others sexual and/or gender identification
 - Physical touching
 - Cyberbullying

Mayacamas Charter Middle School requires students and/or staff to immediately report incidents of bullying to the Head of School. Staff who witness such acts take immediate steps to intervene when safe to do so. Each complaint of bullying shall be promptly investigated. This policy applies to students on school grounds, while traveling to and from school or a school-sponsored activity, during the lunch period, and during a school-sponsored activity. To ensure that bullying does not occur on campus, Mayacamas Charter Middle School will provide staff development training in bullying prevention and

cultivate acceptance and understanding in all students. Teachers should discuss this policy with their students in age-appropriate ways and should assure them that they need not endure any form of bullying. Students who bully are in violation of this policy and are subject to disciplinary action up to and including expulsion. The procedures for intervening in bullying behavior include, but are not limited, to the following:

- All staff, students and their parents will receive a summary of this policy prohibiting intimidation and bullying: at the beginning of the school year, as part of the student handbook and/or information packet, as part of new student orientation, and as part of the school system's notification to parents.
- The school will make reasonable efforts to keep a report of bullying and the results of investigation confidential.
- Staff who witness acts of bullying shall take immediate steps to intervene when safe to do so.

People witnessing or experiencing bullying are strongly encouraged to report the incident; such reporting will not reflect on the target or witnesses in any way.

Suspension and Expulsion Policy and Procedures

Suspensions and Expulsions Students will be subject to discipline for misconduct occurring a) on school grounds; b) while going to or coming from school; c) during the lunch period, whether on or off the school campus; or d) during, going to, or returning from a school-sponsored activity according to enumerated offenses listed in the California Code of Education. Statutory grounds for suspension and expulsion are on file in the front office of the school.

All offenses for which students **must** be suspended

Category 1 Offenses – Student Offenses with NO School Leader Discretion (except as otherwise precluded by law)

Category 1 offenses require that the School Leader shall immediately suspend and recommend expulsion when the following occur at school or at a school activity off campus. Education Code Section ("EC") 48915(c):

- 1. Possessing, selling, or furnishing a firearm. EC 48915(c)(1); 48900(b)
- 2. Brandishing a knife at another person. EC 48915(c)(2); 48900(a)(1); and 48900(b)
- 3. Unlawfully selling a controlled substance. EC 48915(c)(3); 48900(c)
- 4. Committing or attempt to commit a sexual assault or committing a sexual battery (as defined in EC 48900(n); 48915(c)(4); and 48900(n)).
- 5. Possession of an explosive. EC 48915(c)(5); 48900(b)

All offenses for which students may be suspended

Category 2 Offenses – Student Offenses with LIMITED School Leader Discretion

Category 2 offenses require that the School Leader suspend and must recommend expulsion when the following occur at school or at a school activity off campus unless the School Leader determines that the expulsion is inappropriate. EC 48915(a).

- 1. Causing serious physical injury to another person, except in self-defense. EC 48915(a)(1); 48900(a)(1)
- 2. Possession of any knife, explosive, or other dangerous object of no reasonable use to the pupil. EC 48915(a)(2); 48900(b)
- 3. Unlawful possession of any controlled substance (except for the first offense of no more than an ounce of marijuana, and over-the-counter and prescribed medication). EC 48915(a)(3); 48900(c)
- 4. Robbery or extortion. EC 48915(a)(4); 48900(e)
- 5. Assault or battery (or attempt thereof) upon any school employee. EC 48915(a)(5); 48900(a)(1); and 48900(a)(2)

Category 3 Offenses - Student Offenses with BROAD School Leader Discretion School

Leader may suspend and recommend expulsion when the following occur at any time, including but not limited to, while on school grounds, while going to or coming from school, during the lunch period, whether on or off the campus; or while going to or coming from, a school sponsored activity. EC 48915(b) and (e):

- 1. Caused, attempted to cause, or threatened to cause physical injury to another person (unless, in the case of "caused," the injury is serious). EC 48900(a)(1): 48915(b)
- 2. Unlawful possession of any controlled substance listed in Chapter 2 (commencing with Section 11053) of Division 10 of the Health and Safety Code.
- 3. Sold, furnished, or offered a substitute substance represented as a controlled substance. EC 48900(d); 48915(b)
- 4. Caused or attempted to cause damage to school or private property. EC 48900(f); 48915(e)
- 5. Stole or attempted to steal school or private property. EC 48900(g); 48915(e)
- 6. Possessed or used tobacco. EC 48900(h); 48915(e)
- 7. Committed an obscene act or engaged in habitual profanity or vulgarity. EC 48900(i); 48915(e)
- 8. Possessed, offered, arranged, or negotiated to sell any drug paraphernalia. EC 48900(j); 48915(e)

- 9. Knowingly received stolen school or private property. EC 48900(I); 48915(e)
- 10. Possessed an imitation firearm. EC 48900(m); 48915(e)
- 11. Engaged in harassment, threats, or intimidation against a pupil or group of pupils or school district personnel. EC 48900.4; 48915(e) (Grades four through twelve inclusive)
- 12. Engaged in sexual harassment. EC 48900.2; 48915(e) (Grades four through twelve inclusive)
- 13. Caused, attempted to cause, threatened to cause, or participated in an act of hate violence. EC 48900.3; 48915(e) (Grades four through twelve inclusive)
- 14. Made terrorist threats against school officials or school property, or both. EC 48900.7; 48915(e)
- 15. Willfully used force or violence upon the person of another, except in self-defense. EC 48900(a)(2); 48915(b)
- 16. Harassed, threatened, or intimidated a pupil who is a complaining witness or witness in a disciplinary action. EC 48900(o); 48915(e)
- 17. Any behavior listed in Category 1 or 2 that is related to school activity or school attendance but that did not occur on campus or at a school activity off campus. EC 48915(b)
- 18. Unlawfully offered, arranged to sell, negotiated to sell, or sold the prescription drug Soma. EC 48900(p); 48915(e)
- 19. Engaged in, or attempted to engage in, hazing, as defined in Section 32050. EC 48900(q); 48915(e)
- 20. Engaged in an act of bullying, including, but not limited to, bullying committed by means of electronic act directed specifically toward a pupil or school personnel. EC 48900(r); 48915(e)
- 21. Aided or abetted the infliction of physical injury to another person (suspension only). EC 48900(t); 48915(e)

For Categories 2 and 3, the school must provide evidence of one or both of the following additional findings:

- (1) other means of correction are not feasible or have repeatedly failed to bring about proper conduct; and
- (2) due to the nature of the act, the student's presence causes a continuing danger to the physical safety of the pupil or others.

All offenses for which students must be recommended for expulsion

Category 1 Offenses – Student Offenses with NO School Leader Discretion (except as otherwise precluded by law)

Category 1 offenses require that the School Leader shall immediately suspend and recommend expulsion when the following occur at school or at a school activity off campus. Education Code Section ("EC") 48915(c):

- 1. Possessing, selling, or furnishing a firearm. EC 48915(c)(1); 48900(b)
- 2. Brandishing a knife at another person. EC 48915(c)(2); 48900(a)(1); and 48900(b)
- 3. Unlawfully selling a controlled substance. EC 48915(c)(3); 48900(c)
- 4. Committing or attempt to commit a sexual assault or committing a sexual battery (as defined in EC 48900(n); 48915(c)(4); and 48900(n)).
- 5. Possession of an explosive. EC 48915(c)(5); 48900(b)

All offenses for which students may be recommended for expulsion

Category 2 Offenses – Student Offenses with LIMITED School Leader Discretion

Category 2 offenses require that the School Leader suspend and must recommend expulsion when the following occur at school or at a school activity off campus unless the School Leader determines that the expulsion is inappropriate. EC 48915(a).

- 1. Causing serious physical injury to another person, except in self-defense. EC 48915(a)(1); 48900(a)(1)
- 2. Possession of any knife, explosive, or other dangerous object of no reasonable use to the pupil. EC 48915(a)(2); 48900(b)
- 3. Unlawful possession of any controlled substance (except for the first offense of no more than an ounce of marijuana, and over-the-counter and prescribed medication). EC 48915(a)(3); 48900(c)
- 4. Robbery or extortion. EC 48915(a)(4); 48900(e)
- 5. Assault or battery (or attempt thereof) upon any school employee. EC 48915(a)(5); 48900(a)(1); and 48900(a)(2)

Category 3 Offenses - Student Offenses with BROAD School Leader Discretion School

Leader may suspend and recommend expulsion when the following occur at any time, including but not limited to, while on school grounds, while going to or coming from school, during the lunch period, whether on or off the campus; or while going to or coming from, a school sponsored activity. EC 48915(b) and (e):

- 1. Caused, attempted to cause, or threatened to cause physical injury to another person (unless, in the case of "caused," the injury is serious). EC 48900(a)(1); 48915(b)
- 2. Unlawful possession of any controlled substance listed in Chapter 2 (commencing with Section 11053) of Division 10 of the Health and Safety Code.

- 3. Sold, furnished, or offered a substitute substance represented as a controlled substance. EC 48900(d); 48915(b)
- 4. Caused or attempted to cause damage to school or private property. EC 48900(f); 48915(e)
- 5. Stole or attempted to steal school or private property. EC 48900(g); 48915(e)
- 6. Possessed or used tobacco. EC 48900(h): 48915(e)
- 7. Committed an obscene act or engaged in habitual profanity or vulgarity. EC 48900(i); 48915(e)
- 8. Possessed, offered, arranged, or negotiated to sell any drug paraphernalia. EC 48900(j); 48915(e)
- 9. Knowingly received stolen school or private property. EC 48900(I); 48915(e)
- 10. Possessed an imitation firearm. EC 48900(m); 48915(e)
- 11. Engaged in harassment, threats, or intimidation against a pupil or group of pupils or school district personnel. EC 48900.4; 48915(e) (Grades 4 through 12 inclusive)
- 12. Engaged in sexual harassment. EC 48900.2; 48915(e) (Grades 4 through 12 inclusive)
- 13. Caused, attempted to cause, threatened to cause, or participated in an act of hate violence. EC 48900.3; 48915(e) (Grades 4 through 12 inclusive)
- 14. Made terrorist threats against school officials or school property, or both. EC 48900.7; 48915(e)
- 15. Willfully used force or violence upon the person of another, except in self-defense. EC 48900(a)(2); 48915(b)
- 16. Harassed, threatened, or intimidated a pupil who is a complaining witness or witness in a disciplinary action. EC 48900(o); 48915(e)
- 17. Any behavior listed in Category 1 or 2 that is related to school activity or school attendance but that did not occur on campus or at a school activity off campus. EC 48915(b)
- 18. Unlawfully offered, arranged to sell, negotiated to sell, or sold the prescription drug Soma. EC 48900(p); 48915(e)
- 19. Engaged in, or attempted to engage in, hazing, as defined in Section 32050. EC 48900(q); 48915(e)
- 20. Engaged in an act of bullying, including, but not limited to, bullying committed by means of electronic act directed specifically toward a pupil or school personnel. EC 48900(r); 48915(e)
- 21. Aided or abetted the infliction of physical injury to another person (suspension only). EC 48900(t); 48915(e)

For Categories 2 and 3, the school must provide evidence of one or both of the following additional findings: (1) other means of correction are not feasible or have repeatedly failed

to bring about proper conduct; and (2) due to the nature of the act, the student's presence causes a continuing danger to the physical safety of the pupil or others.

Notification of teachers

Pursuant to EC Section 49079, teachers at the Charter School are informed if one of their students is suspended, suspended pending an expulsion hearing, or expelled.

Notification of Dangerous Pupils

Mayacamas Charter Middle School desires to provide a safe, orderly working environment for all employees. The school shall ensure that employees are informed, in accordance with law, regarding crimes and offenses by students who may pose a danger in the classroom. Pursuant to Welfare & Institution Code section 827(b) and Education Code section 48267, a criminal court will notify school administration when a student has engaged in certain criminal conduct. This information is forwarded to the site Principal, who is responsible for prompt notification of the student's teachers, other administrators, and the student's counselor. This information must be kept confidential and may not be disseminated by any employee receiving such a notification to any other person.

When violence is directed against an employee by any individual and the employee so notifies the school, the School Principal or Assistant Principal shall take steps to ensure that appropriate legal measures are instituted. When the employee notifies the School Principal or Assistant Principal of a threat of bodily harm, the school shall take appropriate measures to enable the employee to request assistance if a threat occurs on school grounds. The Board recognizes that access to two-way communications devices allows employees to call for assistance from their supervisor or law enforcement in the event of a threat of violence or medical emergency. The school shall provide such communications devices in classrooms to the extent possible.

Employees may not carry or possess pepper spray on school property or at school activities. On a case-by-case basis, however, the school may allow the possession of a pepper spray weapon that meets the requirements of Penal Code 12403.7 when justified by unusual dangerous circumstances. Any employee who is negligent or careless in the possession or handling of pepper spray shall be subject to appropriate disciplinary measures. Reporting of Injurious Objects The Board requires school employees to take immediate action upon being made aware that any person is in possession of an injurious object on school grounds or at a school-related or school-sponsored activity. The employee shall use his/her own judgment as to the dangerousness of the situation and, based upon this analysis, shall do one of the following:

- 1. Confiscate the object and deliver it to the principal immediately
- 2. Immediately notify the principal, who shall take appropriate action
- 3. Immediately notify the local law enforcement agency and the principal.

When informing the Head of School or Director of Operations about the possession or seizure of a weapon or dangerous device, the employee shall report the name(s) of persons involved, witnesses, location, and the circumstances of any seizure.

Anti-Discrimination/Anti-Harassment Policy and Hate Crime Reporting

Harassment, Intimidation & Discrimination Policy

Mayacamas Charter Middle School Non-Discrimination Statement

Under the terms of our charter petition, Title IX of the federal Civil Rights Act, the California Constitution, the requirements of California Education Code sections 220 and 221.5, and the requirements of California Penal Code section 422.55, Mayacamas Charter Middle School prohibits discrimination, harassment, bullying and intimidation based on an individual's actual or perceived race or ethnicity, gender (including gender identity and gender expression), sex (including pregnancy, childbirth, breastfeeding, and pregnancy-related medical conditions), sexual orientation, religion (including religious accommodation), color, national origin, ancestry, disability (mental or physical), marital status, registered domestic partner status, age, genetic information, political belief or affiliation, a person's association with a person or group with one or more of these actual or perceived characteristics, or any other basis protected by federal, state or local law, ordinance, or regulation in any program or activity it conducts or to which it provides significant assistance.

Discrimination on any of these bases, or perception of these bases, results in violation of the fundamental civil rights of members of our school and community. When this occurs, not only is the person or group being discriminated against hurt, but the entire community is made worse off. Discrimination results in fear, ignorance, lowered performance, bullying and many other negative outcomes.

Harassment based on any of the above-protected categories is a form of unlawful discrimination and will not be tolerated by Mayacamas Charter Middle School. Harassment is intimidation or abusive behavior toward a student or employee that creates a hostile environment and can result in disciplinary action against the offending student or employee. Harassing conduct may take many forms, including verbal remarks and name-calling, graphic and written statements, or conduct that is physically threatening or humiliating.

Mayacamas Charter Middle School prohibits retaliation against anyone who files a complaint or who participates in a complaint investigation. Students do not need to be afraid of trying to correct a situation by speaking to a school administrator, counselor, or trusted adult at school, or filing a complaint. Students who believe they are being

discriminated against have the right to take action. Students are encouraged whenever possible to try to resolve their complaints directly at the school site.

Mayacamas Charter Middle School consistently works to implement and ensure non-discriminatory practices in order to provide our students the very best learning environment and a school culture of high academic standards, caring and understanding faculty, and good citizenship. In order to do so, Mayacamas Charter Middle School maintains non-discriminatory access to its facilities, including classrooms, restroom facilities, offices, and fields, and abides by legal requirements regarding sex-segregated facilities and program offerings as outlined in California Education Code 221.5 (f)

Hate Crime Reporting Procedures and Policies

A student or parent/guardian who believes the student is a victim of hate-motivated behavior is strongly encouraged to report the incident to a teacher, the Head of School, or other staff member.

Any staff member who is notified that hate-motivated behavior has occurred, observes such behavior, or otherwise becomes aware of an incident shall immediately contact the Head of School, who is responsible for coordinating the school's response to complaints and complying with state and federal civil rights laws. As appropriate, he/she shall also contact law enforcement.

If, during the investigation, it is determined that a complaint is about nondiscriminatory behavior, the principal or designee shall inform the complainant and shall take all necessary actions to resolve the complaint.

School Dress Code

Any clothing, signs, attire, or paraphernalia which are identified by site administration as being "gang related" or which cause rival gangs to be openly hostile to each other or create an atmosphere of intimidation on campus may be forbidden. Students are prohibited from wearing gang-related apparel, carrying gang paraphernalia, or making gestures that symbolize gang membership when there is evidence of a gang presence that disrupts or threatens to disrupt the school's activities.

Safe Ingress/Egress Procedures

Classroom and School Volunteer, Visitation, and Removal Policy

While Mayacamas Charter Middle School encourages parents/guardians and interested members of the community to visit the charter school and view the educational program. Nevertheless, to ensure the safety of students and staff as well as to minimize interruption of the instructional program, Mayacamas Charter Middle School has

established the following procedures, to facilitate volunteering and visitations during regular school days:

Volunteering

Parents or guardians who are interested in volunteering in the classroom must adhere to the following guidelines:

- 1. Volunteers who will volunteer outside of the direct supervision of a credentialed employee shall be (1) fingerprinted and (2) receive background clearance prior to volunteering without the direct supervision of a credentialed employee.
- 2. A volunteer shall also have on file with the school office a certificate showing that, upon initial volunteer assignment, the person submitted to a tuberculosis risk assessment and, if tuberculosis risk factors were identified, was examined and found to be free of infectious tuberculosis. If no risk factors are identified, an examination is not required. At the discretion of the Board of Directors, this paragraph shall not apply to a volunteer whose functions do not require frequent or prolonged contact with pupils.
- 3. Volunteering must be arranged with the classroom teacher and Principal or designee, at least forty-eight (48) hours in advance.
- 4. Except for special circumstances, approved by the Principal, a volunteer may not volunteer in the classroom for more than three (3) hours per month.
- 5. Prior to volunteering in the classroom, the volunteer should communicate with the teacher to discuss the expectations for volunteering needs. Classroom volunteers are there to benefit the entire class and are not in class solely for the benefit of their own child. Classroom volunteers must follow the instructions provided by the classroom teacher or aide. Classroom rules also apply to volunteers to ensure minimal distraction to the teacher. If a volunteer is uncomfortable following the direction of the teacher or aid the volunteer may leave their volunteer position for that day.
- 6. Information gained by volunteers regarding students (e.g. academic performance or behavior) is to be maintained in strict confidentiality.
- 7. Volunteers shall follow and be governed by all other guidelines indicated elsewhere in this Policy. This includes, but is not limited to, the process of registering and signing out of the campus at the main office as indicated below.
- 8. Volunteer hours are applied to the non-mandatory 30 hours of volunteering requested in the Student-Family Handbook.
- 9. This Policy does not authorize Mayacamas Charter Middle School to permit a parent/guardian to volunteer or visit the campus if doing so conflicts with a valid restraining order, protective order, or order for custody or visitation issued by a court of competent jurisdiction.
- 10. Volunteers must show proof of COVID vaccination prior to entering the school premises.

Visitation

- 1. Visits during school hours should first be arranged with the teacher and Principal or designee, at least forty-eight (48) hours in advance. If a conference is desired, an appointment should be set with the teacher during non-instructional time, at least forty-eight (48) hours in advance. Parents seeking to visit a classroom during school hours must first obtain the approval of the classroom teacher and the Principal or designee.
- 2. All visitors shall register in the Visitors Log Book and complete a Visitor's Permit in the main office immediately upon entering any school building or grounds during regular school hours. When registering, the visitor is required to provide his/her name, address, age (if under 21), his/her purpose for entering school grounds, and proof of identity.
- 3. If the visitor is a government officer/official (including but not limited to local law enforcement officers, social workers, district attorneys, or U.S. attorneys) the officer/official will also be asked to produce any documentation that authorizes school access. Mayacamas Charter Middle School shall make reasonable efforts to notify parents or guardians prior to permitting a student to be interviewed or searched, consistent with the law and/or any court order, warrant or instructions from the officer/official. A copy of the documentation provided by the officer and notes from the encounter may be maintained by the school consistent with the law. The Governing Board and Bureau of Children's Justice in the California Department of Justice, at BCJ@doj.ca.gov, will be timely informed regarding any attempt by a law-enforcement officer to access a school site or a student for immigration-enforcement purposes, as recommended by the Attorney General.
- 4. For purposes of school safety and security, the Principal or designee may design a visible means of identification for visitors while on school premises.
- 5. Except for unusual circumstances, approved by the Principal, visits should not exceed approximately sixty (60) minutes in length and may not occur more than twice per semester.
- 6. While on campus, visitors are to enter and leave classrooms as quietly as possible, not converse with any student, teacher, or other instructional assistant unless permitted, and not interfere with any school activity. No electronic listening or recording device may be used in a classroom without the teacher's and Principal's written permission.
- 7. Before leaving campus, the visitor shall return the Visitor's Permit and sign out of the Visitors Log Book in the main office.
- 8. The Principal, or designee, may refuse to register a visitor or volunteer if it is believed that the presence of the visitor or volunteer would cause a threat of disruption or physical injury to teachers, other employees, or students.
- 9. The Principal or designee may withdraw consent to be on campus even if the visitor has a right to be on campus whenever there is reason to believe that the person has willfully disrupted or is likely to disrupt the school's orderly operation. If consent is withdrawn by someone other than the Principal, the Principal may reinstate

- consent for the visitor if the Principal believes that the person's presence will not constitute a disruption or substantial and material threat to the school's orderly operation. Consent can be withdrawn for up to fourteen (14) days.
- 10. The Principal or designee may request that a visitor who has failed to register, or whose registration privileges have been denied or withdrawn, promptly leave school grounds. When a visitor is directed to leave, the Principal or designee shall inform the visitor that if he/she reenters the school without following the posted requirements he/she will be guilty of a misdemeanor.
- 11. Any visitor that is denied registration or has his/her registration revoked may request a conference with the Principal. The request shall be in writing, shall state why the denial or revocation was improper, shall give the address to which notice of conference is to be sent, and shall be delivered to the Principal within fourteen (14) days of the denial or revocation of consent. The Principal shall promptly mail a written notice of the date, time, and place of the conference to the person who requested the conference. A conference with the Principal shall be held within seven (7) days after the Principal receives the request. If no resolution can be agreed upon, the Principal shall forward notice of the complaint to the Board of Directors. The Board of Directors shall address the Complaint at the next regular board meeting and make a final determination.
- 12. At each entrance to the campus, signs shall be posted specifying the hours during which registration is required, stating where the office of the Principal or designee is located, and what route to take to that office, and setting forth the penalties for violation of this policy.
- 13. The Principal or designee shall seek the assistance of the police in managing or reporting any visitor in violation of this Policy.

Penalties

- 1. Pursuant to the California Penal Code, if a visitor does not leave after being asked or if the visitor returns without following the posted requirements after being directed to leave, he/she will be guilty of a crime as specified which is punishable by a fine of up to \$500.00 (five hundred dollars) or imprisonment in the County jail for a period of up to six (6) months or both.
- 2. Under California Education Code section 44811, disruption by a parent, guardian or other person at a school or school sponsored activity is punishable, upon the first conviction by a fine or no less than \$500.00 (five hundred dollars) and no more than \$1,000.00 (one thousand dollars) or by imprisonment in a County jail for no more than one (1) year, or both the fine and imprisonment.
- 3. Disruptive conduct may lead to pursuit of a restraining order against a visitor, which would prohibit him/her from coming onto school grounds or attending school activities for any purpose for a period of up to three (3) years.

Drop-off And Pick-up Policy

Napa Campus (Grades 6-8)

By car:

Drivers will SLOWLY enter into the gate on Napa Street and pull into the parking lot. Cars will proceed to the right along the school building and drop students off by the door that opens onto the parking lot. Students will enter via the door on the parking lot. Drivers will drive SLOWLY out the opposite gate on Caymus Street and exit onto Caymus Street. Drivers dropping off should not enter the parking lot on Caymus Street and should not exit the parking lot on Napa Street.

Drivers picking up will follow the same procedure, pulling in on Napa Street and driving out on Caymus Street.

Walking:

Students who are walking can enter the parking lot via the gate on Napa Street. Stay on the sidewalk and walk around to the school entrance in the parking lot (next to the playground and picnic tables). If students enter on Caymus Street, there is no sidewalk. Stay to the left hand side and watch for cars exiting.



Campus Security

Mayacamas Charter Middle School is committed to providing a school environment that promotes the safety of students, employees, and visitors to school grounds.

Mayacamas Charter Middle School will provide a safe and secure campus by, among other things, using an Alarm system that utilizes video monitoring and a link to the fire department. Mayacamas Charter Middle School will do annual maintenance on all systems including burglar and fire alarms.